

Multi-application Peripherals

Audible Notification Appliances Speakers, 25 or 70.7 VRMS, Wall or Ceiling Mount

UL, ULC, CSFM Listed;FM Approved; MEA (NYC) Acceptance*

Features

Fire alarm speakers with models for ceiling or wall mount:

- Four inch cone or 102 mm provides high quality tone and voice reproduction
- Multi-tapped design provides output power of 1/4 W, 1/2 W, 1 W, or 2 W with either 25 VRMS or 70.7 VRMS input
- In/out wiring terminals for 18 AWG to 12 AWG
- Mounts to 4 in. square outlet box, 1 1/2 in. deep with 1 1/2 in. deep box extension
- Capacitor input for connection to supervised notification appliance circuits
- · Rugged, high impact, flame retardant thermoplastic housings
- · UL listed to Standard 1480
- Compliant with NFPA 72, 520 Hz Low Frequency Signal Requirements for Sleeping Areas
- NEMA 1 rated. See Product selection for more information.

Rectangular housing models feature:

- · Appearance that complements TrueAlert strobes and speaker/strobes
- Red or white housings with FIRE lettering for surface or semi-flush wall mount
- Optional matching adapter skirts for covering surface mounted electrical boxes
- · Optional red wire guard

Round housing models feature:

- Off-white color with no lettering for flush mount on ceiling or wall
- · Compatible with optional tile bridge 2905-9946

Introduction

Simplex 4902 Series speakers provide high quality sound for emergency fire alarm use as well as for background music. The moisture-repellent speaker is designed for smooth frequency response with minimal distortion

The multi-tapped speaker transformer accommodates either 25 VRMS or 70.7 VRMS and provides an output of from 1/4 W to 2 W to provide flexibility for satisfying the requirements of the installed conditions.

Rectangular housing models are for surface or semi-flush wall mount applications. Round housing models are typically for ceiling applications but can be wall mounted if desired. The rectangular housing speakers are designed to compliment the TrueAlert family of strobes and speaker/strobes, providing conventional, non-addressable speaker operation.



Figure 1: Rectangular wall mount speakers are available as red with white FIRE lettering and white with red FIRE lettering

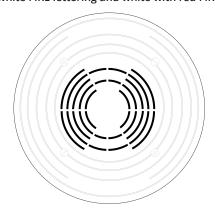


Figure 2: Round speakers are available in off-white (no lettering)

^{*} This product has been approved by the California State Fire Marshal (CSFM) pursuant to Section 13144.1 of the California Health and Safety Code. See CSFM Listing 7320-0026:242 for allowable values and/or conditions concerning material presented in this document. Additional listings may be applicable; contact your local product supplier for the latest status. Listings and approvals under Time Recorder Co. are the property of Tyco Fire Protection Products.



Specifications

Table 1: Dimensions, rectangular wall mount housings

Specification	Dimensions
Housing dimensions	5 1/8 in. H x 5 in. W x 1 1/2 in. D or 130 mm x 127 mm x 38 mm
Depth into box	2 3/4 in. or 70 mm

Table 2: Dimensions, round housings

Specification	Dimensions
Housing dimensions	7 1/2 in. diameter, 1/2 in. D or 191 mm x 13 mm
Depth into box	2 3/4 in. or 70 mm

Table 3: General specifications

Specification		Rating
Input voltage		25 VRMS or 70.7 VRMS
Power taps		1/4 W, 1/2 W, 1 W, and 2 W
Input terminal ratings		18 to 12 AWG or 0.82 mm ² to 3.31 mm ²
Eroguana, rasponsa	Fire alarm	400 Hz to 4000 Hz
Frequency response	General signaling	125 kHz to 12 kHz
Sound output		See Speaker sound output specifications
Temperature range		32°F to 100°F or 0°C to 38°C
Humidity range		10% to 95% RH from 32°F to 122°F or 0°C to 50°C

Page 2 S4902-0003 Rev. 9 3/2020



Product selection

Table 4: Speaker product selection

Model	Description		Dimensions
4902-9716 *		Dod with white FIDE lettering	5 1/8 in. H x 5 in. W x 1 1/2 in.
4902-9716CA *	Rectangular housing, wall mount speaker	Red with white FIRE lettering	D or 130 mm x 127 mm x 38
4902-9717 *		White with red FIRE lettering	mm
4902-9717CA *		Write with red FIRE lettering	
4902-9721 *	Pound housing speaker, sailing or wall mount	Off white with no lettering	7 1/2 in. Diameter x 1/2 in. D or
4902-9721CA *	Round housing speaker, ceiling or wall mount	On-write with no lettering	191 mm x 13 mm

^{*} NEMA 1 rated when used with 4905-9941 adaptor skirt and mounted on a suitable 4 in. or 102 mm square back box.

Note: ULC listed model are designated with a CA suffix (4902-9716CA). Refer to Installation Instructions 574-765 for non-suffix model numbers and to Installation Instructions 579-324 for CA suffix model numbers.

Table 5: Mounting adapters

Model	Description				Dimensions	
4905-9941 ** 4905-9942 **		Red	Surface mount adapter skirt	Use to cover surface mounted 1 1/2 in. deep box with 1 1/2 in. deep extension external to wall (see Wall mount speakers, installation reference)	5 3/8 in. H x 5 1/4 in. W x 3 3/16 in. O or 136 mm x 133 mm x 81 mm Total surface depth with speaker = 4 5/8 in. or 117 mm	
2905-9946	Tile bridge for 4902-9721 Speaker			See Wall mount speakers, installation reference		
4905-9931 **	Adapter plate, red, for mounting to 2975-9145 box. Typically for retrofit, may be mounted vertically or horizontally.		8 5/16 in. x 5 3/4 in. x 0.060 in. Thick or 211 mm x 146 mm x 1.5 mm			
2975-9145 **	Red mounting box, requires Adapter plate 4905-9931		7 7/8 in. x 5 1/8 in. x 2 3/4 in. D or 200 mm x 130 mm x 70 mm			

^{**} NEMA 1 rated.

Table 6: Covers and guard

Model	Description		Dimensions
4905-9988 ***	Red speaker cover with white FIRE lettering Interchangeable with		5 1/8 in. H x 5 in. W x 1 1/2
4905-9989 ***		TrueAlert horns	in. D or 130 mm x 127 mm x
4303-3303	Writte Speaker Cover With red FIRE lettering	Truc/ (ICI CTIOTTIS	38 mm
	Red wire guard with mounting plate; compatible with semi-flush or surface		6 1/16 in. H x 6 1/16 in. W x
4905-9999	for use with 4 in. square electrical box mounting hole patterns only (UL listed by Space Age		3 1/8 in. D or 154 mm x 154
	Electronics Inc.)		mm x 79 mm

^{***} NEMA 1 rated.

Page 3 S4902-0003 Rev. 9 3/2020



Wall mount speakers, installation reference Mounting requires a 4 in. or 102 mm square box, 1 1/2 in. or 38 mm deep, with a 4 in. box extension, 1 1/2 in. deep, by others. Speaker assembly Wiring input terminals and speaker tap selection are accessible from rear of speaker housing Trumplant Transparent speaker housing Removable cover (tool required)

Figure 3: Wall mount speakers, installation reference

Page 4 S4902-0003 Rev. 9 3/2020



Round speaker installation reference (typically ceiling mount, can be wall mounted)

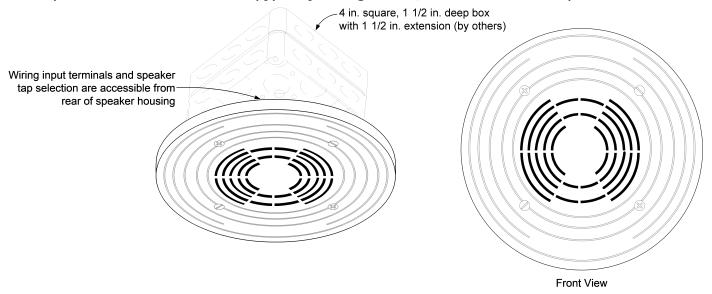
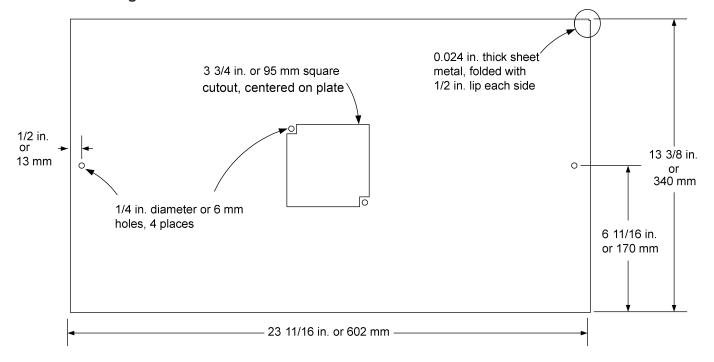


Figure 4: Round speaker installation reference

2905-9946 Tile bridge dimensions



Page 5 S4902-0003 Rev. 9 3/2020

Simplex

Surface mounted speaker reference

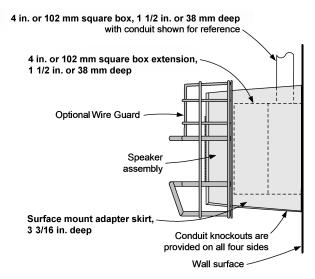


Figure 5: Surface mounted speaker reference

Note: Figure 5 shows surface mount adapter skirt available in red (4905-9941), and white (4905-9942). Optional 4905-9999 Wire Guard also shown.

Page 6 S4902-0003 Rev. 9 3/2020



Speaker sound output specifications

Table 7: Sound output ratings @ 10 ft (~3 m) per UL 1480 Reverberant Chamber Testing

Model Type	Type	Input voltage	Selected tap			
	input voitage	1/4 W	1/2 W	1 W	2 W	
4902-9716	Rectangular housing	25 VRMS	80 dBA	83 dBA	85 dBA	88 dBA
4902-9717		70.7 VRMS	79 dBA	82 dBA	85 dBA	88 dBA
4902-9721	Round housing	25 VRMS or 70.7 VRMS	79 dBA	82 dBA	85 dBA	88 dBA

Table 8: Sound output ratings @ 3 m (~10 ft) per ULC S541 Anechoic Chamber Testing

Model T	Туре	Input voltage	Selected tap			
			1/4 W	1/2 W	1 W	2 W
4902-9716CACA 4902-9717CA	Rectangular housing	25 VRMS or 70.7 VRMS	77 dBA	80 dBA	83 dBA	86 dBA
4902-9721CA	Round housing	25 VRMS or 70.7 VRMS	79 dBA	82 dBA	85 dBA	89 dBA

Table 9: Speaker polar dispersion reference (per ULC S541 Anechoic Chamber Testing)

Attenuation	Angle
-3 dB	30° off-axis
-6 dB	55° off-axis

4905-9931 Adapter plate installation reference

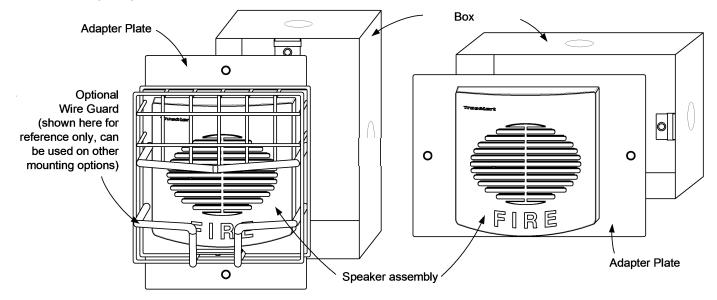


Figure 6: 4905-9931 Adapter plate installation reference

Note: Figure 6 shows:

- · 4905-9931 adapter plate
- · 2975-9145 back box
- 4905-9999 Optional wire guard

Page 7 S4902-0003 Rev. 9 3/2020

